

## One2One Investor Briefing Novotel Perth Langley 12 March 2011



### **Business Strategy – Discerning Growth & Solid Alliances**

### Mindax's objectives are:

- Secure strategic mineral exploration projects
- Develop resources through innovative exploration
- Divest non-performing assets
- Move potential higher yield projects to production via Strategic partnerships

### Good strategic connectivity already in place:

- Iron ore Lion Asiapac prominent Malaysian steel maker
- Uranium Heathgate/Quasar uranium ISR technology
- Chinese investors



# **Business Strategy – Reliability & Diversity**

The Company's flagship projects are:

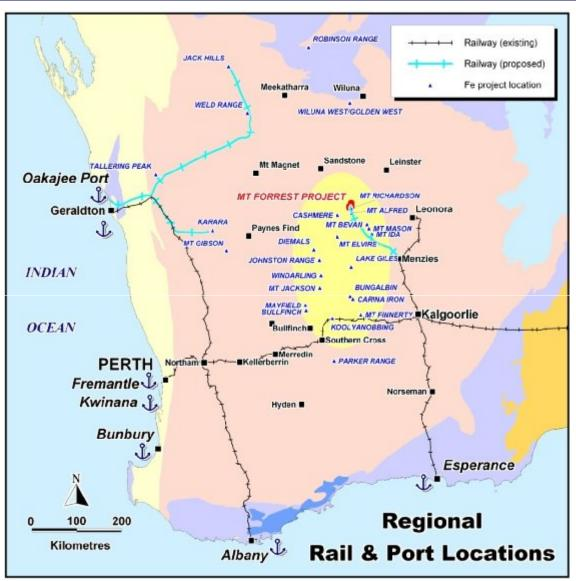
- **Mt Forrest Iron Project**, within the Yilgarn Iron Province with a resource base of 1 Billion tonnes of magnetite ore; and
- Mukinbudin Uranium Project, a new uranium province discovered and dominated by Mindax with uranium intercepts to 0.6% U<sub>3</sub>O<sub>8</sub>

These are both significant potential production assets for Mindax

- Mindax has demonstrated real exploration success through measured application of its expertise and resources
- Mindax is applying the same principles to move towards production



## **Mt Forrest Location**





# **Mt Forrest Iron Project**

JORC Inferred Resource base of 1 Billion tonnes (October 2010) (Inf 1.01 Btonnes @ 31% Fe PBM and Ind + Inf 4.5 Mtonnes @ 54% Fe DSO)



**Focus on grade and processing qualities** to ensure competitive advantage (3023 primary Fe assays, 125 DTM samples at a relatively coarse 80P40)

Drilling ahead towards Inferred + Indicated JORC status (end March 2011) (308 holes for 28,134.6 metres currently includes 939.6 metres diamond core, \$10M sunk )



#### Scoping Study due end March 2011

Base Case: Thirty year mine life with 10 Mtpa concentrate to Esperance Port

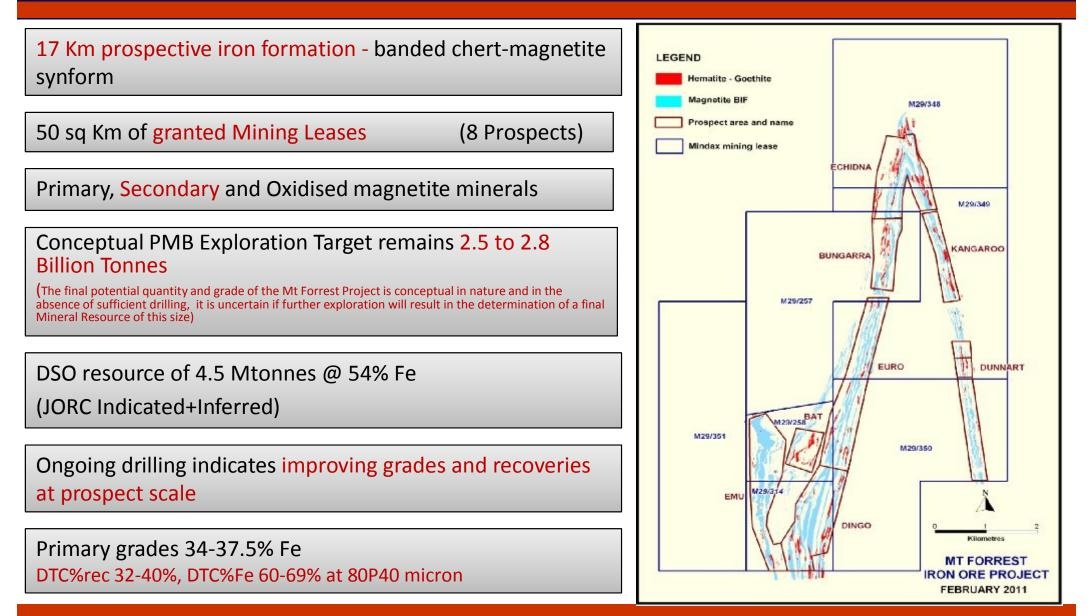
Well positioned on time line for infrastructure access (rail, port, road, pipelines, water)

Key Steps towards Production

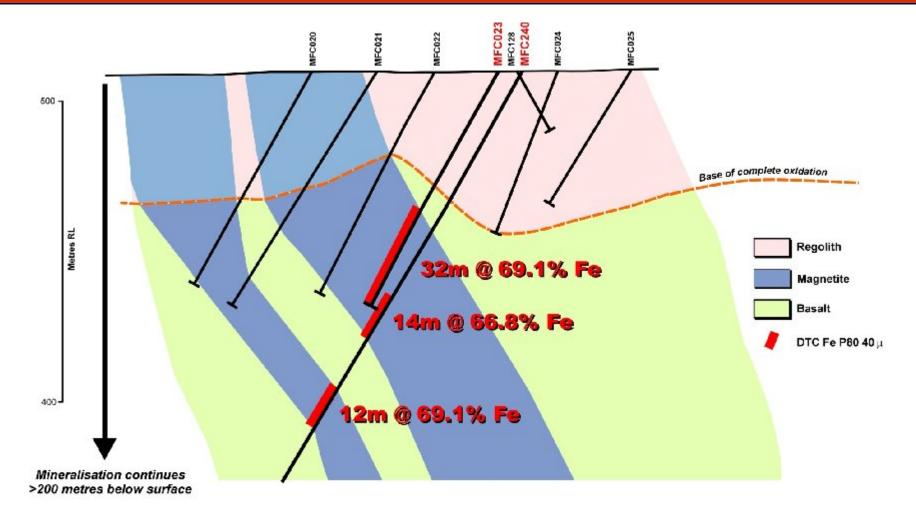
Scoping, Prefeasibility, Definitive Feasibility by end 2012, BFS, Licensing Production (end 2015)



# **Mt Forrest Ore Body**



# **Section Emu South DTC%Fe**



#### **Emu South - Drill Section with DTR Concentrates**



# **Prospect to Market**

Current date **V** 

Project Milestones	2010 H1	2010 H2	2011 H1	2011 H2	2012 H1	2012 H2	2013 H1	2013 H2	2014 H1	2014 H2	2015 H1	2015 H2	Est. Cost (\$M)
Resource (1Bt, Infer, Ind)													3.5
Reserve Delineation (600Mt)				-				-				-	10
Environmental Impact Statement													0.5
Scoping Study		-		-		-		-		-			0.5
Pre-Feasibility Study													1
Metallurgical Test-work**													2
Rail & Port Study				-				-		_			0.5
PDD* & All Approvals													0.5
Process Design & Costing													2.5
Rail Infra Design & Cost		_		-		-				_			2.5
Definitive Feasibility Study													5
Decision to mine (Long Lead Items)													450
Port Agreement & Capex													50
Plant Construction		-		-		_		-		-		-	1,188
Rail Construction (Third party)													0
Mining Commences												Ż	100
										_			\$ <u>1,816</u>

# **Scoping Progress**

Program of work for the scoping study is well advanced with results for different disciplines starting to flow towards end March completion date

Metallurgical scoping test work program well advanced on back of resource drilling

Negotiations initiated with infrastructure providers and ongoing

Access corridor marked out to Menzies and 3D studies in progress

Hydrology studies ongoing and exploration applications in process

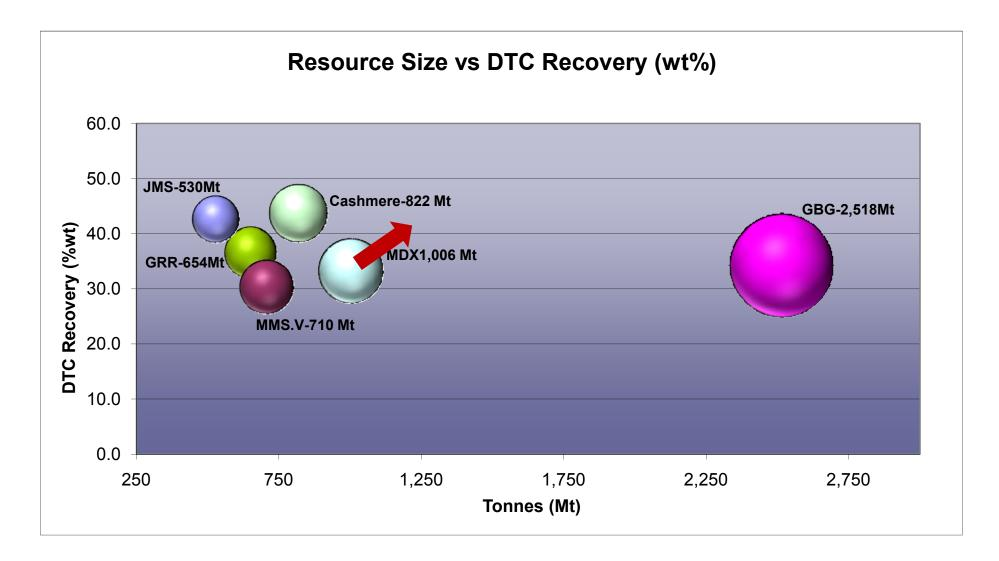
Environmental studies well advanced to a seasonal focus

Modeling and costing studies moving forward

Consultants include Promet, CSA Global, Snowdens, Azure Capital

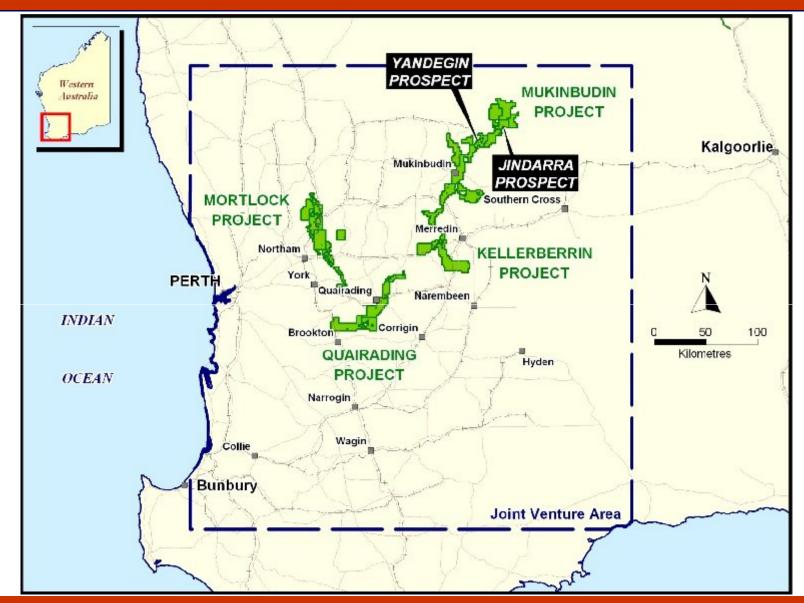


# **Tonnages vs Recoveries**



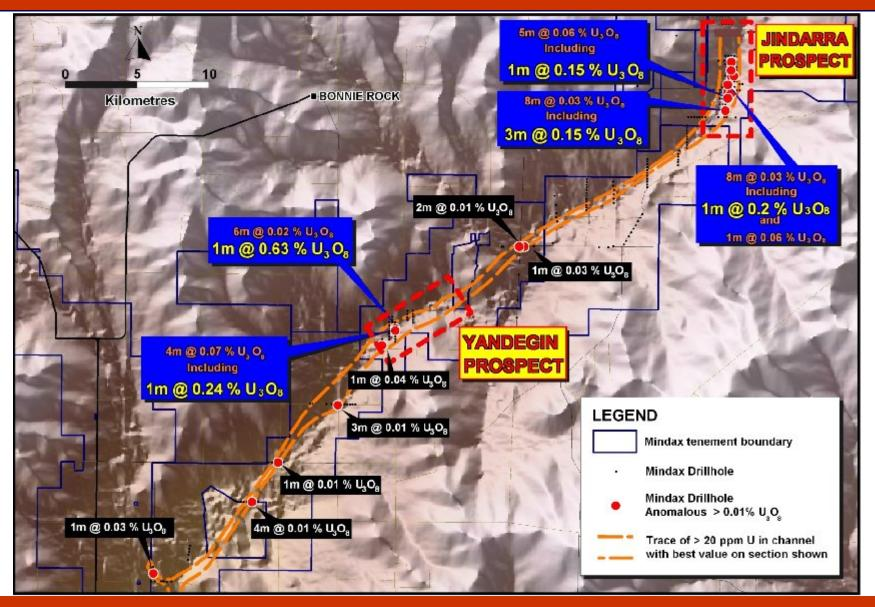


# **High Grade Uranium Project**

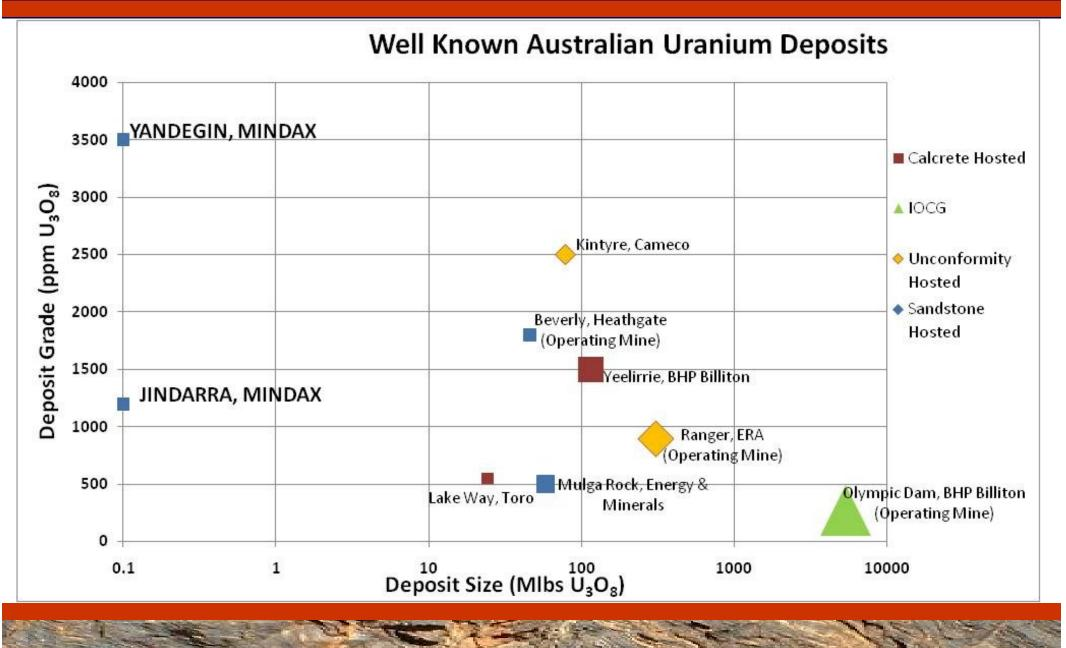




# Mukinbudin-Jindarra-Yandegin



# **Comparison: Uranium Deposits**




## **Corporate & Capital Structure**

Issued Shares	145.69 Million
(MDX)	
Options - Listed	64.94 Million
(MDXO)	(Dec 2011, 75c)
Options - Unlisted	5.35 Million
•	
(various expiry da	ates & exercise prices)

Shareholders

~490



52 week trading	35 – 50c							
Range		Chairman	Gilbert George					
5 day VWAP	42c	Managing Director	Greg Bromley					
Market Cap at \$0.45per share	\$65.6M	Non-Executive Directors	Andrew Tsang Benjamin Chow					
Cash	\$5M	Company Secretary	Angelo Francesca					



# Competency

The information in this report that relates to Exploration Results and Mineral Resources is based on information compiled by Mr Gregory John Bromley who is a member of the Australasian Institute of Mining and Metallurgy, with more than 5 years experience in the field of activity being reported on.

Mr Greg Bromley is a full-time employee of the Company and has sufficient experience which is relevant to the style of mineralisation and type of deposit and to the activity which he is undertaking to qualify as a Competent Person as defined in the 2004 Edition of the "Australasian Code for Reporting of Exploration Results, Mineral Resources and Ore Reserves". Mr Bromley consents to the inclusion in the report of the matters based on his information in the form and context in which it appears.

The resource estimates are reported under the Australasian Code for the Reporting of Exploration Results, Mineral Resources and Ore Reserves (JORC Code, 2004 Edition). The estimates were carried out by Mr Chris Allen, BSc (Hons), MBA, MAIG of CSA Global Ltd who is a Member of the Australian Institute of Geoscientists (MAIG), and who has sufficient experience which is relevant to the style of mineralisation and type of deposit under consideration and to the activity which he is undertaking to qualify as a Competent Person as defined by the Code.

*Mr* Allen consents to the inclusion in the report of the matters based on his information in the form and context in which it appears.



# Disclaimer

This presentation was prepared by Mindax Limited (ABN 28 106 866 442), a public company listed on the Australian Stock Exchange.

The presentation is based on internal company reports, stock exchange announcements and technical information believed to be reliable but Mindax does not make any representation or warranty to its accuracy, completeness or currency.

Some statements contained regarding estimates or future events are forward looking statements. They involve risk and uncertainties that could cause actual results to differ from estimated results. They are conceptual and will change as further technical and financial information is generated.

Mindax accepts no obligation to correct or update the information or opinions expressed in the presentation. Opinions expressed are subject to change without notice and accurately reflect the views of Mindax at the time of presenting.

The presentation does not purport to provide all of the information an interested party may require in order to investigate the affairs of Mindax nor shall it be construed as a solicitation to buy or sell Mindax securities, or to engage in or refrain from engaging in any financial transaction.

In preparing this presentation Mindax did not take into account the investment objectives, financial situation and particular needs of the individual investors. Before making an investment decision on the basis of this presentation, the investor needs to consider, with or without the assistance of a financial advisor, whether the investment is appropriate in light of their particular investment needs, objectives and financial circumstances.





